Driveshaft Order Form

Zip

847-663-1702

City

BILLING ADDRESS
Name:
Phone:
Address

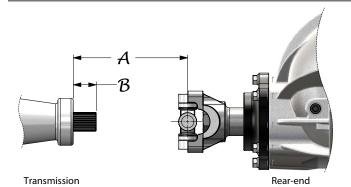
State

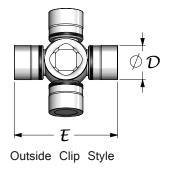
SHIPPING ADDRES	S	(same as bill	ling)
Name:			
Phone:			
Address			
City	State	Zip	

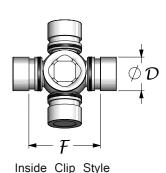


ORDER DETAILS	
Package #	
Transmission:	
Output Shaft Spline:	
Bushing Roller bearin	g

Measurement References







Ordering Driveshaft only (no trans. yoke)

 ${\cal E}$ (Outside Clip Style) _____ ${\cal F}_{ ext{(Inside Clip Style)}}$ C

Ordering Driveshaft with Strange supplied trans. yoke

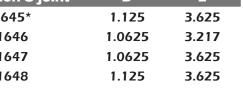
I (LENCO Trans.) ${\cal J}$ (LENCO Trans.) _____

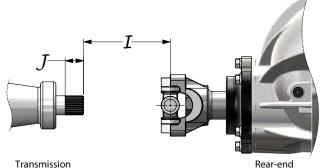
Conversion U-joints

LENCO Trans. Measurement References

- · All Strange driveshafts have 1350 series weld ends installed unless otherwise specified ($\mathcal{D}=1.1875~\mathcal{E}=3.625$)
- · All conversion u-joints are "cross-drilled" style

Conversion U-joint	D	E
U1645*	1.125	3.625
U1646	1.0625	3.217
U1647	1.0625	3.625
U1648	1.125	3.625





Rear-end

Dimension Definitions

A	Distance from the transmission face to the center of the u-joint when installed in the pinion yoke
В	Distance from the transmission face to the end of the output shaft
С	The distance between axle shaft weld yoke centers
\mathcal{D}	Diameter of the u-joint cap
Outside E	e snap-ring style u-joints only Distance between the u-joint cap faces
Inside F	snap-ring style u-joints only Distance between the outer edges of the u-joint snap ring-grooves
LENCO	Transmission only Distance between the transmission output shaft face and center of u-joint when installed in pinion yoke
LENCO	Transmission only Distance of the spline length on the transmission output shaft