

Kit Summary:

Kit # U1610HD - cap kit for Strange 1350 yokes

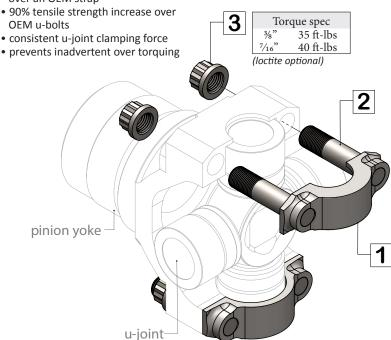
U1611HD - cap kit for Strange 1480 yokes

Page 1 of 1 total pages
Date Modified Dec 16, 2014

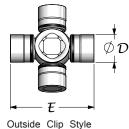
U1610HD - 1350 SERIES KIT CONTENTS					
ITEM#	PART#	QTY	DESCRIPTION		
1	U1610HDA	2	1350 style u-bolt strap		
2	U1610HDB	4			
3	U1610HDC	4	%"-24 12 point lock nut		
U1611HD - 1480 SERIES KIT CONTENTS					
1	U1611HDA	2	1480 style u-bolt strap		
2	U1611HDB	4	7/16" stud		
3	U1611HDC	4	⁷ / ₁₆ "-24 12 point lock nut		

features:

• 65% tensile strength increase over over an OEM strap

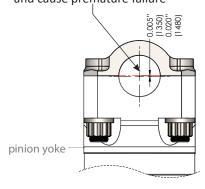


u-joint identification chart						
series	D	E				
1350	1.188	3.622				
1480	1.375	4.188				



designed for Strange pinion yokes

- center bore of strap is 0.020" offset for 1350 series and 0.005" for 1480 series which presses the u-joint cap 0.005" total
- if used with a pinion yoke other than Strange the strap may press the u-joint cap beyond 0.005" and cause premature failure



Instructions

- 1. The u-joint is installed in the driveshaft prior assembly
- 2. Install the front end of the driveshaft in the driveline (varies with application)

- driveshaft not shown

- 3. Slide the u-joint and driveshaft assembly into the pinion yoke and ensure it seats completely
- 4. Slide the straps (1) over the u-joint and into the pinion yoke
- **5.** Install the lock nuts (3) and torque to spec as listed above *note:* torque all nuts evenly and consecutively